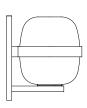


# Wally Miguel Milá, 1962 Wall lamp





Conceived the same year as the lamps in the Cesta collection, what this iconic wall lamp also has in common with the Cesta family is its opal globe shape and its formal grace. Available in matte white or dark bronze, the structure used to grip the element to the wall consists of a metal arm and ring that hold aloft and grip onto the glass shade.

With a notable distinguishing touch, the Wally wall lamp fits in with its setting and offers a gentle, subtle source of light.

#### **GENERAL DESCRIPTION**

Metallic structure finished in dark bronze or matte white. White opal glass lampshade. Suitable for Outlet Box (UL market).

### **LIGHT SOURCE**

Recommended light sources: LED bulb: 6 W Compact fluorescent: 11 W Incandescent: Max. 40 W E27 - E26 (Max. hgt. 105 mm / 4.1")

Light source not included. Compatible with bulbs of the energy efficiency class (E.C.C): A++... E. Suitable for indoor and outdoor use. Always use this light sources or equivalent.

Input voltaje: 100, 120, 230 Vac. (50 Hz / 60 Hz). According to destination.



# APROXIMATE WEIGHT (unpacked)

1,5 Kg / 3.3 lb

# **REGULATIONS**

**(€** 

c(UL)us

Non-class 2

IP 54

Dry and damp location

UNE-EN 60598

UL-1598

UNE-EN 55015 UNE-EN 60529 E-353545

### **MAINTENANCE**

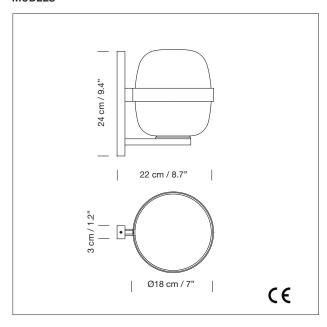
# Clean with a smooth cloth. Do not use ammonia, solvent or abrasive cleaning products.

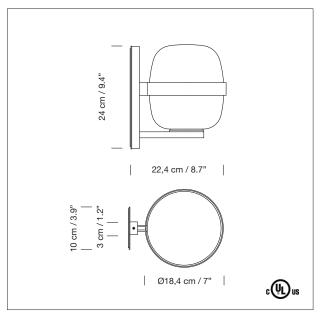
# **OTHERS**

The lamp is delivered in different packages.

The assembly instructions are delivered with the product.

# **MODELS**





### **COLLECTION**

# Table lamps







Cesta Metálica



Wall lamps



Wally