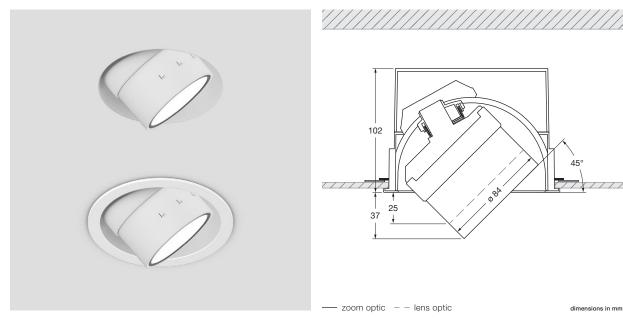


lui piano »cc« datasheet

LED ceiling recessed spotlight with cylindrical head and replaceable optics; mounting flush with ceiling for hollow ceilings or solid ceilings with ceiling box. Thanks to the ball joint principle, the head is freely rotatable (with stop) and pivotable by 45° on the horizontal axis using a joint integrated into the tube. Version with remote power supply unit; connection to external power source (driver). Dimmable via customer-supplied dimmable power supply unit. Choice of several variants for different installation solutions. Covers that are held in place magnetically are used in ceiling-mounted versions and in frameless models which either have a mounting plate or are mounted on panels that are accessible from the rear (used in hollow ceilings). There are two optics to choose from: The zoom optic, which offers a continuous beam of light that can be set from 20° to 60°, and the lens optic, which has an internal lens combined with various inserts. The optics and optical components can be replaced without any tools, using a simple mechanism. The Occhio LED is replaceable.

Other versions: lui alto v, lui alto, lui alto doppio, lui volto (surface-mounted spotlight), lui piano v (recessed spotlight)



properties	material	aluminium, steel chrome-plated, painted or anodised, plastic, glass, optical plastic		
	turning range light unit	360° (with stop)		
	movability head	45° (with stop)		
	weight	1.1 kg		
surface	head	chrome, matt white, matt black		
	optic	matt gold, rose gold, bronze, chrome, matt chrome, matt white, matt black		
	cover	matt gold, rose gold, bronze, chrome, matt white, matt black		
	tube	matt white, matt black		
Occhio LED	average life time	>50.000 hrs		
	energy efficiency class	A++/A+		
	power	18W/13W*		
	color rendering index	perfect color; CRI Ra 97	high flux; CRI Ra 85	
	color temperature	2700 K, 3000 K	3000 K, 3500 K, 4000 K	
	recommended use	residential and commercial	commercial	
	dimming	dimmable with suitable power supply unit		
electricity		max. 500 mA const. / > 36 V DC (max. 350 mA for version chrome)		
electricity	power supply unit	max. SouthA const. / > So v DC		



2018 05 Subject to errors and technical change. Occhio GmbH

cchio

ø 117,5 n

ø117,5 mm ⊻

cover

ø 141 mm

ø 141 mm

lui piano »cc« mounting options

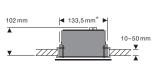
lui piano

ø head 94 mm, H 99 mm (zoom lens), H 85 mm (lens optic) 45° swivel angle, 360° rotatability

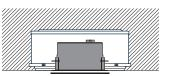
lui piano seamless ø head 94 mm, H 99 mm (zoom lens), H 85 mm (lens optic) 45° swivel angle, 360° rotatability



mounting tube with cover

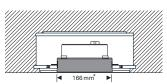


hollow ceiling



concrete ceiling (Kaiser HaloX 250 with mineral-fibre board) driver max. L210 mm \times W30 mm

flush-mount ring for seamless mounting

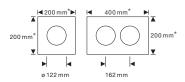


concrete ceiling plastered, no fair-faced concrete (Kaiser HaloX 250 with mineral-fibre board) driver max. L 210 mm × W 30 mm

mounting board for seamless mounting



hollow ceiling (mineral-fibre board with holding ring)



ø 132,5 mm



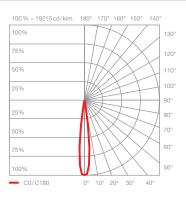
lui piano »cc« overview inserts

	zoom	C 80	C 60	S 80	S 60	S 40	S 30
lui head							
zoom optic							
lens optic							
small lens medium		0		0		\bigcirc	
small lens high			\bigcirc		\bigcirc		\bigcirc
soft edge glass	\bigcirc			\bigcirc	\bigcirc		
clear glass		\bigcirc	\bigcirc				
fresnel lens							
			À	À	À	À	
	zoom	80°, contour	60°, contour	80°, soft	60°, soft	40°, soft	30°, soft



lui piano »cc« lighting effects



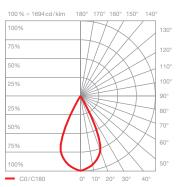


Z 20 soft

directed light with soft contour beam angle (approx. $20^\circ)$

inserts:	zoom lens soft edge glass		
luminous flux:	perfect color	18W	890 lm
	high flux	18W	1190 lm
	perfect color	13 W	650 lm
	high flux	13 W	890 lm



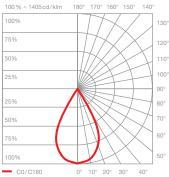


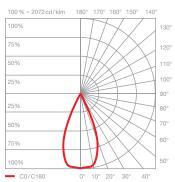
Z60 soft

directed light with soft contour beam angle $(approx. 60^{\circ})$

inserts:	zoom lens soft edge glass		
luminous flux:	perfect color	18W	890 lm
	high flux	18W	1190 lm
	perfect color	13 W	650 lm
	high flux	13 W	890 lm







C 80 contour directed light with contour beam angle (approx. 80°)

inserts:	lens optic small lens medium clear glass		
luminous flux:	perfect color	18W	1010 lm
	high flux	18W	1350 lm
	perfect color	13 W	740 lm
	high flux	13 W	1010 lm

C60 contour

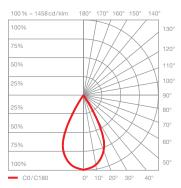
directed light with contour beam angle (approx. 60°)

inserts:	lens optic small lens high clear glass		
luminous flux:	perfect color	18W	1040 lm
	high flux	18W	1390 lm
	perfect color	13 W	770 lm
	high flux	13 W	1040 lm

Occhio

lui piano »cc« lighting effects



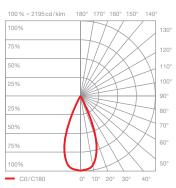


S80 soft

directed light with soft contour beam angle (approx. $80^\circ)$

inserts:	lens optic small lens medium soft edge glass		
luminous flux:	perfect color	18 W	1010 lm
	high flux	18 W	1340 lm
	perfect color	13 W	740 lm
	high flux	13 W	1010 lm



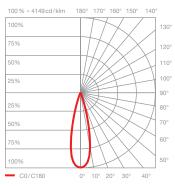


S60 soft

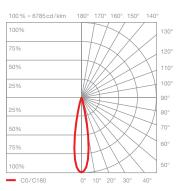
directed light with soft contour beam angle (approx. 60°)

inserts:	lens optic small lens high soft edge glass		
luminous flux:	perfect color	18 W	1010 lm
	high flux	18 W	1350 lm
	perfect color	13 W	740 lm
	high flux	13 W	1010 lm









S40 soft

directed light with soft contour beam angle (approx. 40°)

inserts:	lens optic small lens medium fresnel lens		
luminous flux:	perfect color	18 W	910 lm
	high flux	18 W	1210 lm
	perfect color	13 W	660 lm
	high flux	13 W	910 lm

S30 soft

directed light with soft contour beam angle (approx. 30°)

inserts:	lens optic small lens high fresnel lens		
luminous flux:	perfect color	18 W	940 lm
	high flux	18 W	1250 lm
	perfect color	13 W	690 lm
	high flux	13 W	940 lm