
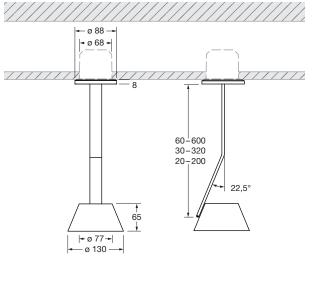


lei soffitto flat datasheet

LED ceiling mounted spot light with conical head. Version with a flat base for mounting on cavity or ceiling box, power supply with external power source (converter). Freely moveable through Occhio 3d-kinematics with two axes of rotation at an angle of 22.5° to each other, use via thermally insolated lampshade. Removable head for maintenance purposes, replaceable LED chip. Lighting effect can be changed via adjustable iris aperture, alternatively an insert with soft edge glass for diffuse lighting effect is available, lampshade white matt, translucent. Power 9 W switchable and dimmable via sensor button on the back of the head. Power supply via AC adapter (converter), cable rolled up in the base (can be deactivated). The finishes of the aperture, cover, arm and base are freely configurable.

More versions: soffitto up (with surface mounted converter box), soffitto track (with track mounted converter box).





technical data lei soffitto flat

properties	material	aluminium, steel chrome-plated, painted or anodised, plastic, glass, stainless steel, optical plastic	
	turning range body	360° (with stop)	
	turning range head	360°	
	weight	0.8 kg	
surface	shade	matt white (translucent)	
	aperture, cover	matt gold, rose gold, bronze, chrome, matt chrome, glossy white, matt white, glossy black, matt black	
	body	chrome, matt chrome, matt white, matt black	
	base	chrome, matt chrome, glossy white, matt white, glossy black, matt black	
Occhio LED	average life time	>50.000 hrs	
	energy efficiency class	A++/A+	
	power	9 W	
	color rendering index	perfect color; CRI Ra 97	high flux; CRI Ra 85
	color temperature	2700 K, 3000 K	3000 K, 3500 K, 4000 K
	recommended use	residential and commercial	commercial
electricity	dimming	via sensor button on the back of the head or external with trailing edge phase-cut dimmer (on demand: push button, 1-10 V, DALI)	
	power supply unit	remote, driven by constant current source 48 V DC/min. 11 W	
	permitted operating conditions	max. 30°C for indoor use only	









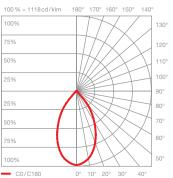




Occhi**o**

lei soffitto flat lighting effects

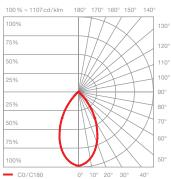




lei directed light beam angle approx. 60°

insert: iris





lei SE

directed light with soft contour of the beam angle beam angle approx. 60°

insert: soft edge glass

luminous flux: perfect color 9W 560 lm high flux 9W 760 lm